# RSM100 Large Format & Interactive Display Mobile Cart

# For Monitors 70" and Larger

## Four Display Height Positions

Regardless of whether a 65" or 90" display is installed, achieve the perfect viewing angle by choosing from four height positions.

### **Configurable Shelves**

Choose from multiple shelf options. Flat component shelves can be mounted in front or behind the display and are vertically adjustable. Side shelves are vertically adjustable, can pivot from front to back and retract for storage. Adjustable top shelf is ideal for a speaker or video camera.

## **Heavy Duty Rubberized Casters**

Improve mobility and stability even on rough surfaces such as concrete and asphalt.

## **Optional Back Cover**

For clean and tamper-proof installation of components the optional panel and back cover provide a practical and aesthetically pleasing way to attach components such as media players and cabling.


## **Integrated Cord Management**

Through-column cord management for a clean installation. Also includes cord wrap claws, capable of storing up to 50' of heavy gauge cord at the base.



## Supports:

Microsoft Surface Hub

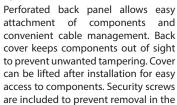


## **Optional Accessories**

MPC9



## Back Panel and Cover System





#### MS9B



Heavy duty shelf can be installed either on the display side or behind the display. Continuous vertical adjustment with 50lb capacity.



## MS9S

## Side/Laptop Shelf

Installs on either right or left side. Continuous vertical adjustment. Retractable for transporting and storage with 35lb capacity.



## MS9T

#### Top Shelf

Vertically adjustable top component shelf. Ideal for placing a speaker or camera for video conferencing.

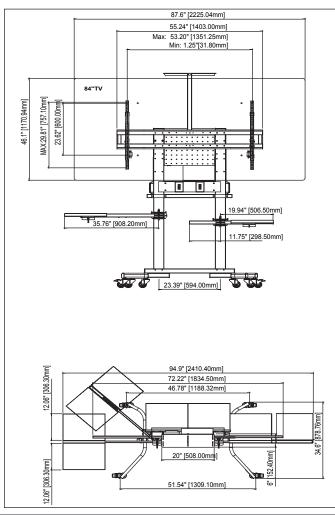


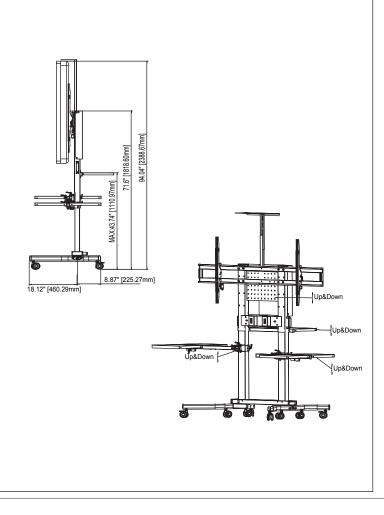
ph: 866.668.6888 www.crim fax: 847.919.3483 support@



RSM100 heavy duty mobile cart for extra large displays is compatible with Microsoft Surface Hub. Add component shelves as needed to customize your solution. Side shelves are designed for heavy use of presentation laptops and can be vertically adjusted without the use of tools as well as swiveled continuously up to 45° in front or behind the display. Side shelves also easily retract for transport and storage. The solid front/back shelf can be mounted either in front or behind the display at any height position.

Attribute	Value
TV size range	70" and larger
Weight capacity	300lb (136kg)
Max mounting pattern	1700 x 750mm
Height adjustment	4 height positions to center display at 55", 61", 63", 67"
Tilt	+15°/-5° continuous tilt with incremental locking positions
Security feature	One-touch lock and key system
Max component depth	3" (with cover installed)
Shelves	Vertically adjustable; side shelves can be adjusted continuously from 45° in front to 45° behind the display
Optional accessories	MPC9 back panel and cover system, MS9S laptop shelf, MS9B front/back shelf, MS9T top shelf
Packaging Dimensions	Multiple boxes
Shipping weight	Multiple boxes
Construction	Aluminum/high-grade cold rolled steel
Product finish	Scratch resistant epoxy powder coat
Color	Black
Model number	RSM100
Warranty	Lifetime







www.crimsonav.com support@crimsonav.com